

Tobacco Use in Prince George's County

Donna R. Perkins, MPH

Epidemiologist
Prince George's County Health Department
March 16, 2017

drperkins@co.pg.md.us



Snapshot of Prince George's County

 As of 2015, estimated 910,000 residents live in Prince George's County:

Black, non-Hispanic: 61.6%

Hispanic: 17.2%

White, non-Hispanic: 13.8%

Asian, non-Hispanic: 4.3%

Other, non-Hispanic: 3.0%

 Hispanic populations is the fastest growing (21.0% increase between 2010 and 2015)

Source: 2015 American Community Survey



Snapshot of Prince George's County

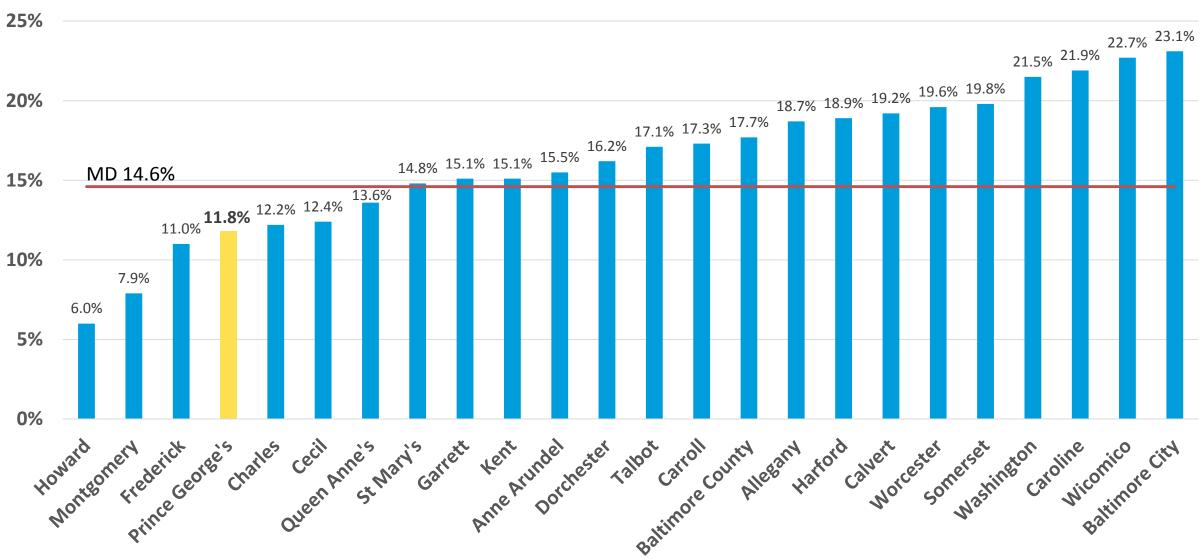
- One of every five residents are born outside of the United States
 - The leading countries that contribute most to the foreign born population include El Salvador, Guatemala, Nigeria, and Mexico.
- The median age for residents is 36.2 years compared to 38.3 years for the state.
- Life expectancy is 79.9 years, compared to 79.7 years for the state.

Source: 2015 American Community Survey, 2015 Maryland Vital Statistics Annual Report



Tobacco Use in Adults

Adults who Use Cigarettes by County, 2014



Source: Maryland BRFSS www.marylandbrfss.org

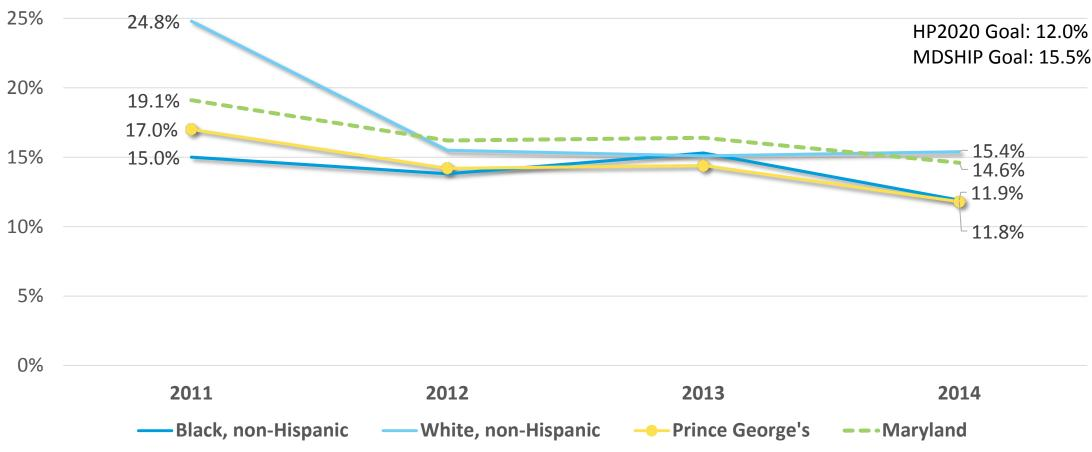


Adults who Use **Cigarettes**, Prince George's County and Maryland, 2014

	Prince George's	Maryland
Sex		
Male	14.7%	16.8%
Female	9.2%	12.6%
Race/Ethnicity		
Black, non-Hispanic	11.9%	16.8%
Hispanic	8.3%	8.2%
White, non-Hispanic	15.4%	15.5%
Age		
18 to 44 Years	11.3%	14.9%
45 to 64 Years	14.9%	17.6%
65+ Years	7.2%	8.7%
Total	11.8%	14.6%

Source: Maryland BRFSS www.marylandbrfss.org

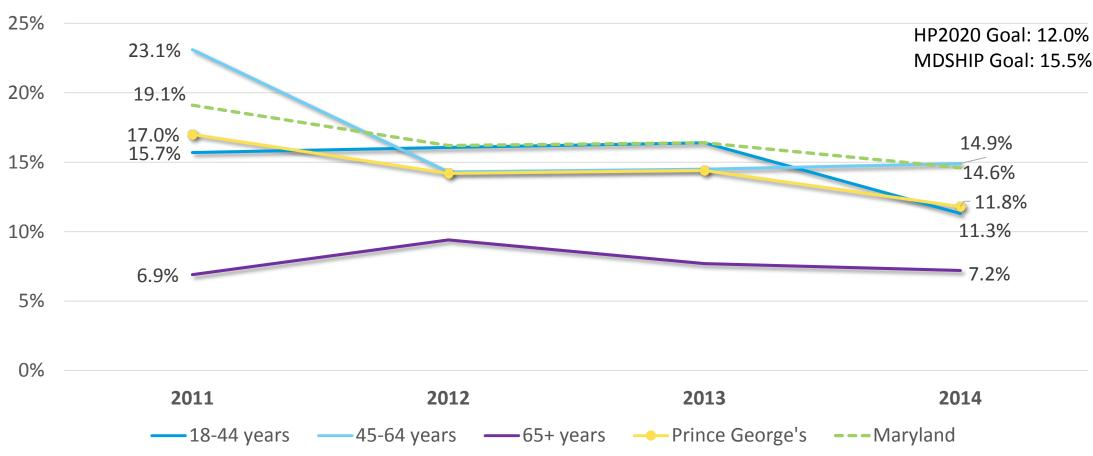
Adults who Use **Cigarettes** in Prince George's County, by Race and Ethnicity*, 2011 to 2014



^{*} Hispanic ethnicity alone was not included due to insufficient data Source: Maryland BRFSS www.marylandbrfss.org



Adults who Use **Cigarettes** in Prince George's County, by Age, 2011 to 2014



Source: Maryland BRFSS www.marylandbrfss.org



Types of Tobacco Use Among Adults by Race and Ethnicity, Prince George's County and Maryland, 2014

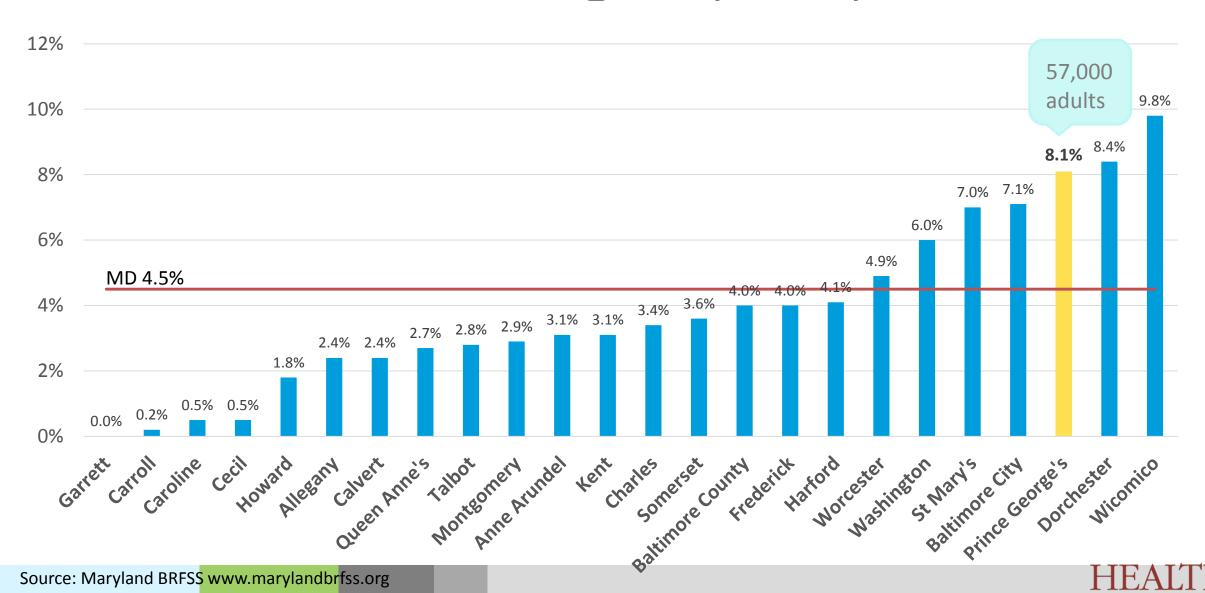
Product Use	Black, non-Hispanic	Hispanic	White, non-Hispanic	Total Prince George's County	Maryland
Cigarettes	11.9%	8.3%	15.4%	11.8%	14.6%
Cigars	9.0%	11.3%	1.7%	8.1%	4.5%
Smokeless Tobacco	<1%	*	<1%	<1%	1.7%
Electronic Vapor	3.5%	1.6%	3.8%	3.6%	5.6%

^{*}Insufficient data

Source: Maryland BRFSS www.marylandbrfss.org



Adults who Use Cigars by County, 2014



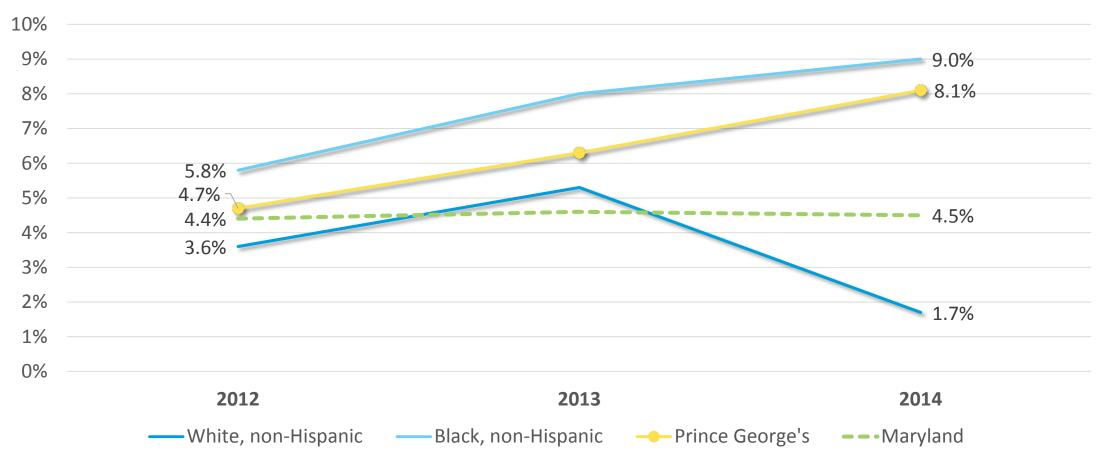
Prince George's County

Adults who Use **Cigars**, Prince George's County and Maryland, 2014

	Prince George's	Maryland
Sex		
Male	12.4%	7.1%
Female	4.2%	2.2%
Race/Ethnicity		
Black, non-Hispanic	9.0%	7.2%
Hispanic	11.3%	4.7%
White, non-Hispanic	1.7%	3.3%
Age		
18 to 44 Years	12.2%	6.9%
45 to 64 Years	5.4%	3.4%
65+ Years	1.6%	1.2%
Total	8.1%	4.5%

Source: Maryland BRFSS www.marylandbrfss.org

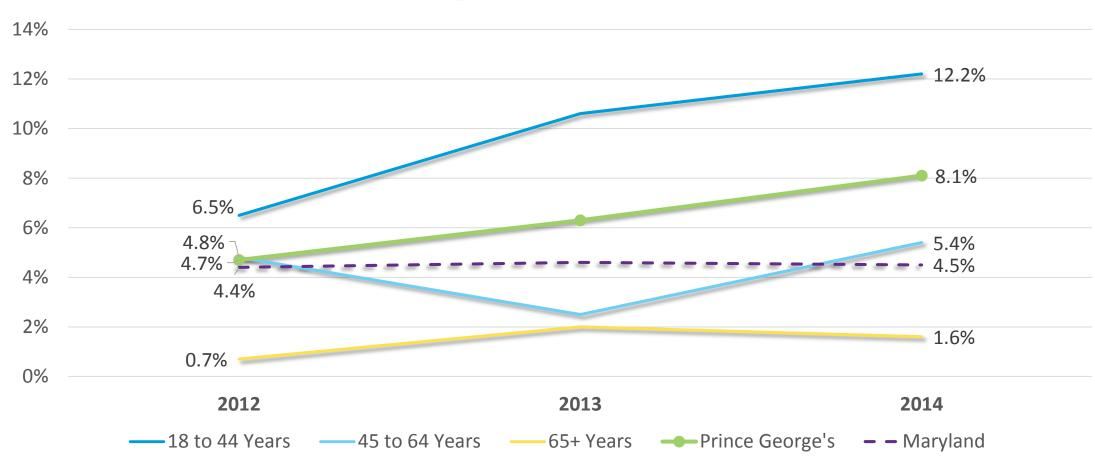
Adults who Use **Cigars** in Prince George's County, by Race and Ethnicity, 2011 to 2014

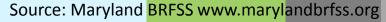


^{*} Hispanic ethnicity alone was not included due to insufficient data Source: Maryland BRFSS www.marylandbrfss.org



Adults who Use **Cigars** in Prince George's County, by Age, 2012 to 2014

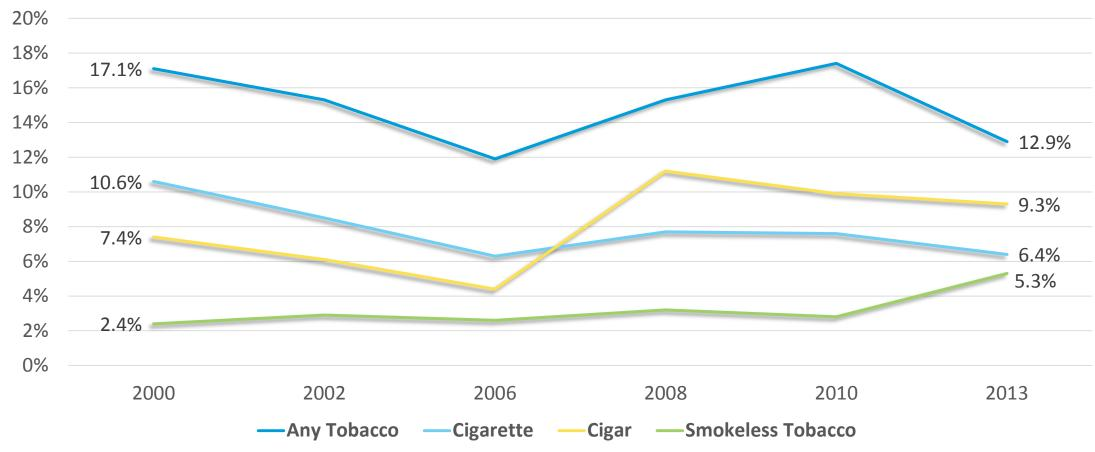


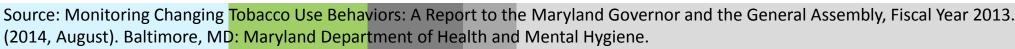




Tobacco Use in Adolescents

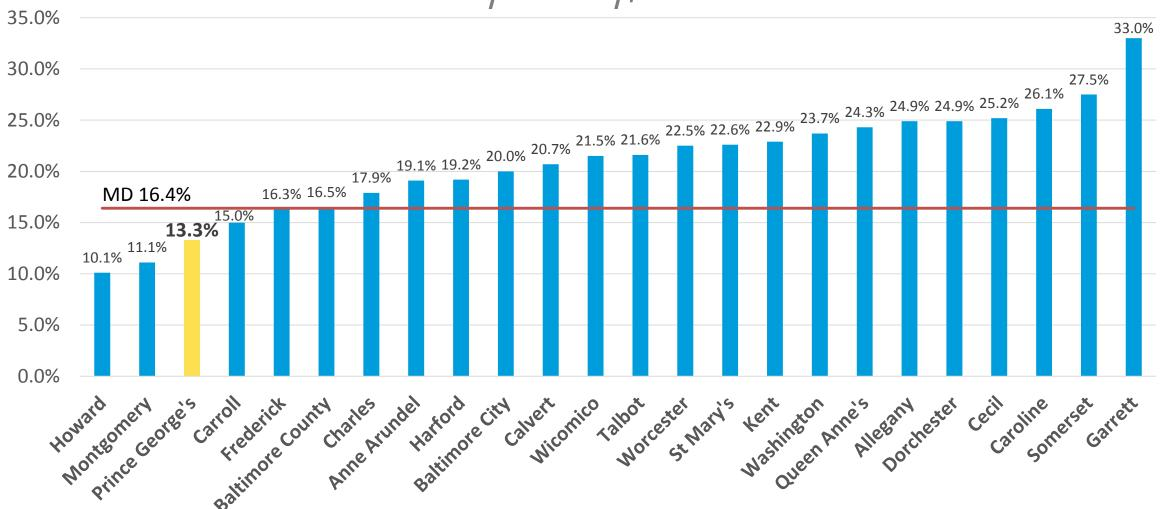
Middle and High School Student Tobacco Use by Type, Prince George's County, 2000-2013







High School Students Using Any Tobacco Product* by County, 2014



^{*}Includes cigarettes, cigars, or smokeless tobacco on at least 1 day during the past 30 days before the survey Source: Youth Risk Behavior Survey, DHMH http://phpa.dhmh.maryland.gov/ccdpc/Reports/Pages/yrbs.aspx#pg



High School Students Who Currently Use Any Type of Tobacco*, Prince George's County and Maryland, 2014

	Prince George's County	Maryland
Race/Ethnicity		
Black, non-Hispanic	10.8%	14.0%
Hispanic	14.9%	17.7%
White, non-Hispanic	18.7%	17.6%
Sex		
Male	15.0%	19.0%
Female	10.4%	13.1%
Age		
15 years or younger	11.9%	12.7%
16 or 17 years	13.6%	19.0%
18 years or older	26.5%	30.9%
Total	13.3%	16.4%

^{*}Includes cigarettes, cigars, or smokeless tobacco on at least 1 day during the past 30 days before the survey Source: Youth Risk Behavior Survey, DHMH http://phpa.dhmh.maryland.gov/ccdpc/Reports/Pages/yrbs.aspx#pg



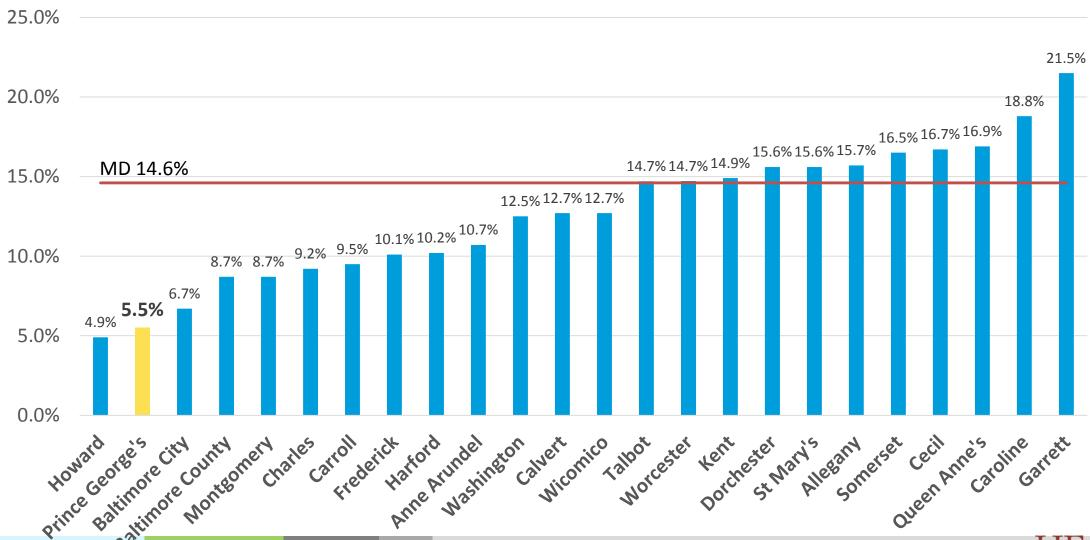
Types of Tobacco Use Among Prince George's County High School Students by Race and Ethnicity, 2014

Product Use	Black, non-Hispanic	Hispanic	White, non-Hispanic	Total Prince George's County	Maryland
Any Tobacco*	10.8%	14.9%	18.7%	13.3%	16.4%
Cigarettes	3.4%	7.6%	12.9%	5.5%	8.7%
Cigars	7.4%	10.6%	11.6%	9.2%	10.3%
Smokeless Tobacco	3.4%	4.2%	9.0%	4.8%	5.8%
Electronic Vapor	11.9%	20.3%	14.1%	14.9%	20.0%

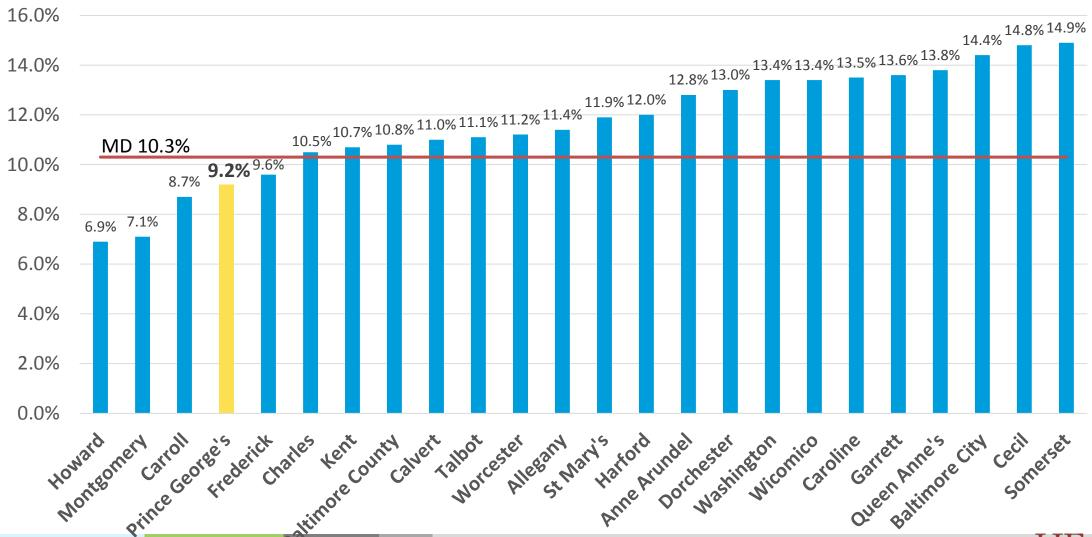
^{*}Includes cigarettes, cigars, or smokeless tobacco on at least 1 day during the past 30 days before the survey Source: Youth Risk Behavior Survey, DHMH http://phpa.dhmh.maryland.gov/ccdpc/Reports/Pages/yrbs.aspx#pg



High School Students who Use Cigarettes By County, 2014

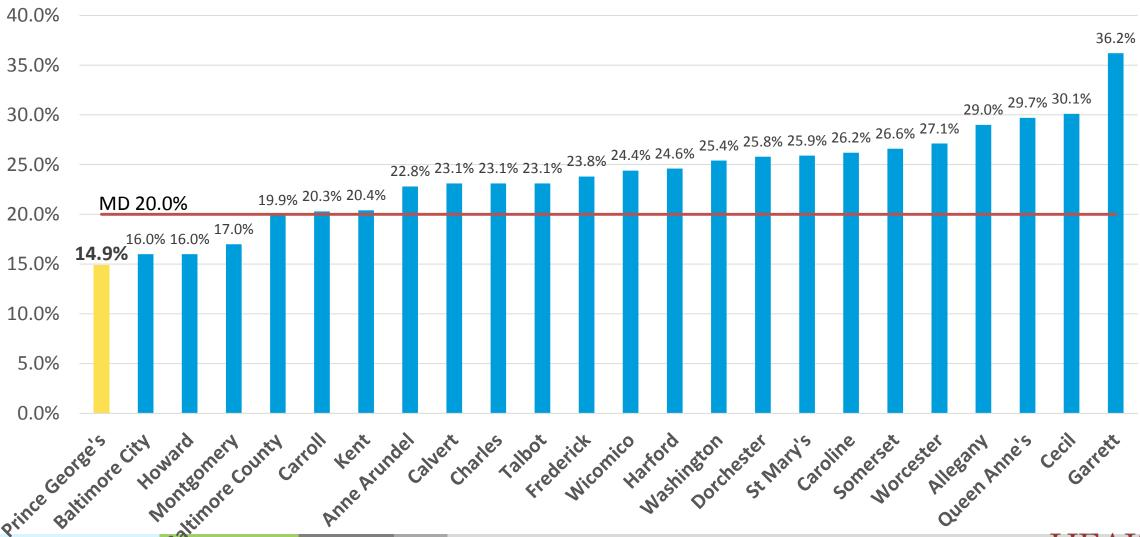


High School Students who Use Cigars By County, 2014





High School Students who Use Electronic Vapor By County, 2014



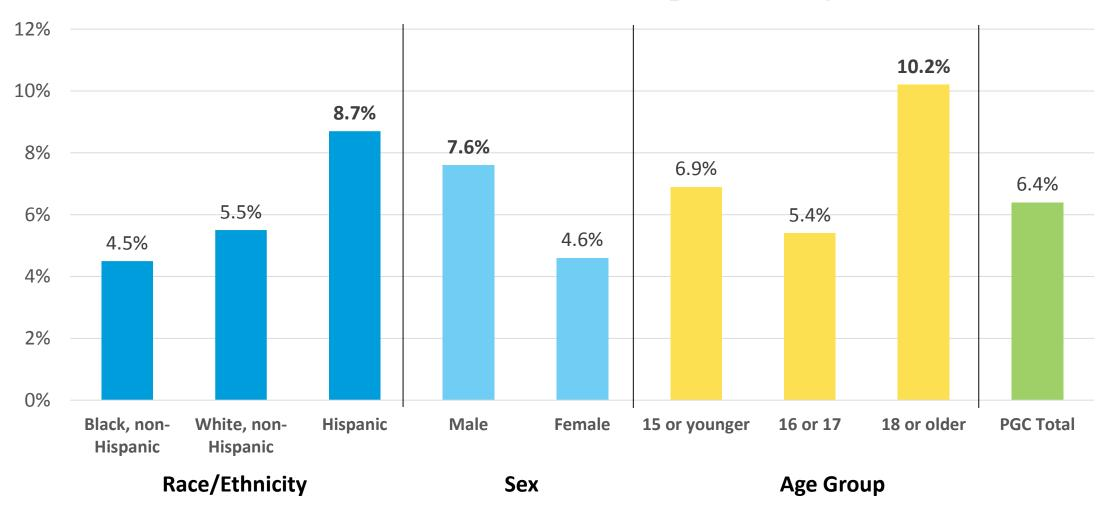
High School Students who Use Cigarettes, Cigars, Smokeless Tobacco, or Electronic Vapor Products, Prince George's County, 2014

	Cigarettes	Cigars	Smokeless Tobacco	Electronic Vapor
Race/Ethnicity				
Black, non-Hispanic	3.4%	7.4%	3.4%	11.9%
Hispanic	7.6%	10.6%	4.2%	20.3%
White, non-Hispanic	12.9%	11.6%	9.0%	14.1%
Sex				
Male	6.2%	9.7%	6.4%	15.0%
Female	3.8%	7.6%	2.2%	13.9%
Age				
15 years or younger	4.8%	8.2%	5.1%	14.3%
16 or 17 years	5.5%	9.3%	4.1%	15.1%
18 years or older	12.6%	19.2%	5.9%	17.2%
Total	5.5%	9.2%	4.8%	14.9%

Source: Youth Risk Behavior Survey, DHMH http://phpa.dhmh.maryland.gov/ccdpc/Reports/Pages/yrbs.aspx#pg

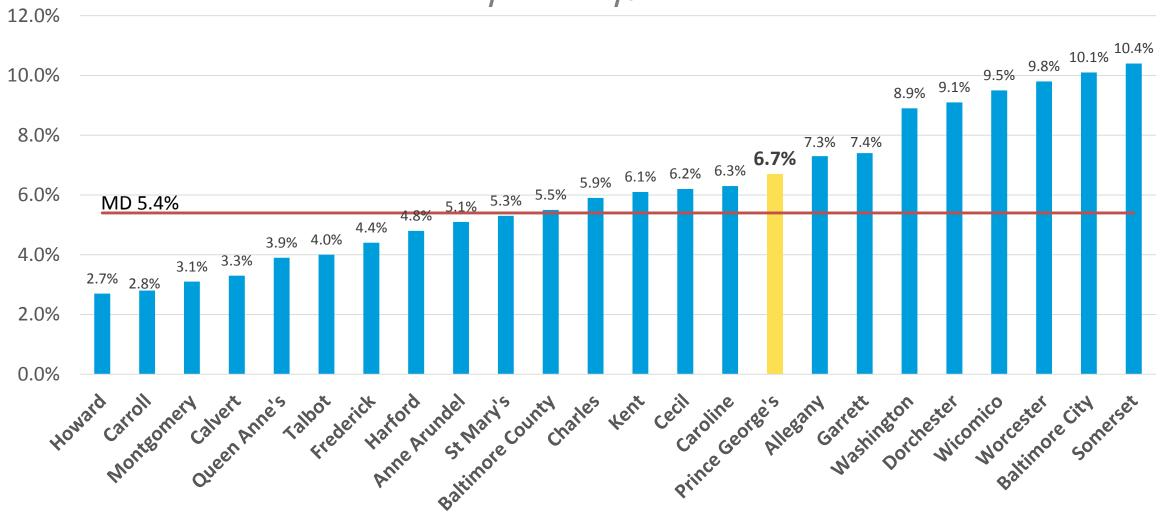


High School Students who Smoked a **Cigarette** Before Age 13 (for the first time), Prince George's County, 2014





Middle Students Using Any Tobacco Product* by County, 2014



*Includes cigarettes, cigars, or smokeless tobacco on at least 1 day during the past 30 days before the survey Source: Youth Risk Behavior Survey, DHMH http://phpa.dhmh.maryland.gov/ccdpc/Reports/Pages/yrbs.aspx#pg



Middle School Students Who Currently Use Any Type of Tobacco*, Prince George's County and Maryland, 2014

	Prince George's County	Maryland
Race/Ethnicity		
Black, non-Hispanic	6.8%	6.6%
Hispanic	7.4%	6.4%
White, non-Hispanic	**	4.3%
Sex		
Male	9.4%	6.6%
Female	4.2%	3.9%
Age		
11 years or younger	3.2%	3.0%
12 years	5.1%	4.1%
13 years	6.7%	6.2%
14 years or older	14.6%	13.0%
Total	6.7%	5.4%

^{*}Includes cigarettes, cigars, or smokeless tobacco on at least 1 day during the past 30 days before the survey

Source: Youth Risk Behavior Survey, DHMH http://phpa.dhmh.maryland.gov/ccdpc/Reports/Pages/yrbs.aspx#pg



^{**} Insufficient data

Middle School Students who Use Cigarettes, Cigars, Smokeless Tobacco, or Electronic Vapor Products, Prince George's County, 2014

	Cigarettes	Cigars	Smokeless Tobacco	Electronic Vapor
Race/Ethnicity				
Black, non-Hispanic	2.0%	4.6%	1.8%	10.7%
Hispanic	4.0%	4.8%	2.9%	13.5%
White, non-Hispanic	*	*	*	*
Sex				
Male	2.6%	6.3%	3.2%	10.1%
Female	2.4%	2.6%	0.9%	11.7%
Age				
11 years or younger	0.0%	2.5%	0.5%	3.9%
12 years	2.3%	2.5%	2.1%	9.3%
13 years	2.4%	4.0%	1.9%	12.1%
14 years or older	6.2%	12.2%	4.2%	19.6%
Total	2.5%	4.4%	2.0%	11.0% HFA

^{*} Insufficient data

Prince George's County

Conclusions

- We know tobacco product use varies in the county by race,
 ethnicity and age (but we need to be able to differentiate further)
- For adults, cigar use appears to be increasing in the county, driven by younger adults (ages 18-44 years)
- For adults, cigarette use appears to be decreasing in the county, but it is still the leading type of tobacco product used for those ages 45 years and older
- More students are using electronic vapor products, followed by cigars in the county

